
#### **Section II-C**

### Affordable Housing Action Strategy – Incorporation into the *One Tacoma Plan*





#### Affordable Housing Action Strategy -

#### Incorporation into the One Tacoma Plan Staff Report — Mar. 6, 2019

This proposed amendment would formally recognize the Affordable Housing Action Strategy as an implementation element of the One Tacoma Comprehensive Plan. The AHAS is a strategic response to a changing housing market, increasing displacement pressure, and a widespread need for high-quality, affordable housing opportunities for all. The strategy was developed in 2018 through a series of community listening sessions, focus groups, input from community partners, market studies, and review of past housing strategies. The AHAS is intended to guide the City's affordable housing strategies, program development, and investments over the next 10 years.

The Comprehensive Plan Housing Element is the City's principal policy statement on housing. The proposed amendment to the Housing Element would update housing data and policies to reflect the changing housing market, and integrate the AHAS as the City's strategy to fully implement the policies of the Housing Element. This amendment would follow the same approach as previously utilized in incorporating the Artfull Tacoma Plan and Environmental Action Plan as implementation strategies of the One Tacoma Plan.

Project Summary		
Project Title:	Affordable Housing Action Strategy – Planning Actions	
Applicant:	City	
Location and Size of Area:	Changes would apply city-wide	
Current Land Use and Zoning:	Multiple	
Neighborhood Council Area:	Multiple	
Staff Contact:	Elliott Barnett, Senior Planner 253-591-5389, elliott.barnett@cityoftacoma.org	
Staff Recommendation:	Take initial steps of a multi-phase, inter-departmental implementation effort by recognizing and reflecting the AHAS through targeted updates to the Comprehensive Plan Housing Element.	
Project Proposal:	<ul> <li>The following changes are proposed to the Housing Element:</li> <li>Incorporate the AHAS as a housing implementation strategy</li> <li>Add a summary of the AHAS</li> <li>Update data pertinent to housing affordability</li> <li>Add new, and update existing, policies consistent with the AHAS</li> </ul>	



Planning and Development Services
City of Tacoma, Washington

Peter Huffman, Director

Project Manager

Elliott Barnett, Senior Planner

elliott.barnett@cityoftacoma.org

www.cityoftacoma.org/planning

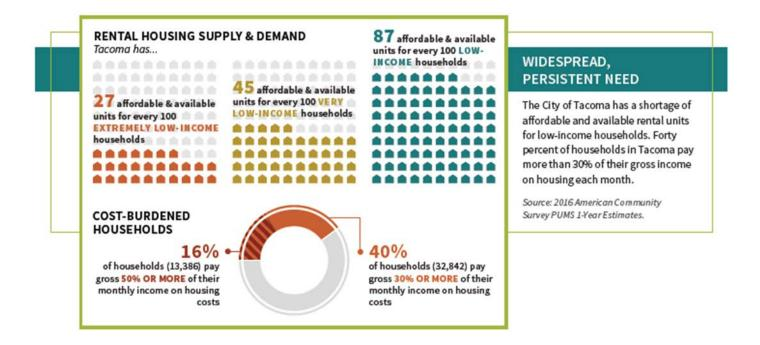
#### **Background**

#### **Affordable Housing Action Strategy:**

The City of Tacoma finalized its Affordable Housing Action Strategy in September 2018 as an urgent response to a changing housing market, increasing displacement pressure among residents, and a widespread need for high-quality, affordable housing opportunities for all. The AHAS Executive Summary states:

While the City of Tacoma has a strong legacy of working to solve its affordable housing challenges, it recognized a need for a more strategic approach to its housing investments—both today and in the future. The City of Tacoma needs to increase housing affordability as a way to maintain the quality of life that the city is known for and ensure housing costs do not worsen as the city grows over time.

The City of Tacoma lacks affordable, high-quality homes for all its residents. Today, nearly 33,000 households in Tacoma pay at least 30 percent of their income on housing costs each month, reducing their ability to pay for other necessities. The cost of rental homes increased by nearly 40 percent and home values nearly doubled since 1990, and within the last few years, these costs have begun to accelerate.



Throughout the broad community outreach that informed the Affordable Housing Action Strategy, many Tacoma residents shared that the city's market gains are a source of stress in their lives. Recent spikes in housing costs and a limited supply of housing options have created uncertainty for them, in addition to other barriers. Seniors face long waiting lists at properties built to serve them; families live in overcrowded conditions; and interested homebuyers experience steep costs and competition for homes.

Simply put, the city's housing supply cannot meet the daily needs of its residents, and this needs to change. No one living in Tacoma should have to choose between paying their rent or mortgage and other necessities.

Guided by the Affordable Housing Action Strategy, the City of Tacoma will dramatically increase its investments in new rental and homeownership opportunities and establish broader anti-displacement measures, including preserving affordable units at-risk of converting to market-rate rent and creating comprehensive protections for

renters. Together, this approach has the potential to produce 6,000 new affordable units; preserve 2,300 existing affordable units; and serve an additional 2,200 households by 2028. In total, these new or preserved homes and new services or programs will reach 10,500 households living in the City of Tacoma.


Actions within the Affordable Housing Action Strategy aim to help Tacomans in every walk of life. Because needs within the City of Tacoma vary—across owners and renters, neighborhoods, incomes, and abilities, among other factors—these actions cover a wide range of needs.

However, the city's need for affordable housing is greatest among households with the lowest incomes and in some cases, with the highest barriers to accessing housing opportunities. The City of Tacoma aims to serve these households through a share of the new units and other resources created through the Affordable Housing Action Strategy.

This strategy focuses on how to enhance existing policies and programs that the city is already using to serve more people; cultivate additional funding; and establish strong anti-displacement measures to stabilize existing residents.

The Affordable Housing Action Strategy outlines four strategic objectives that will guide implementation over the next 10 years:

- 1. Create more homes for more people.
- 2. Keep housing affordable and in good repair.
- 3. Help people stay in their homes and communities.
- 4. Reduce barriers for people who often encounter them.



#### **AHAS Planning-related Actions:**

The AHAS contains a total of 27 recommended actions which will be implemented by multiple city departments and other partners. All of these actions relate to the Housing Element as a policy framework. That said, the policies related to housing development more closely relate to the City's land use and development standards. Organizationally, policy discussions of those actions are generally facilitated by the Planning and Development Services Department (PDS) with guidance from the Planning Commission.

The AHAS calls out the following six actions as requiring a primary or secondary role from the Planning and Development Services (PDS) Department and recommends an implementation timeline.


**Strategic Objective 1: Create More Homes for More People** 

Action	Timing	Level of effort
1.2 Modify inclusionary housing provisions to target unmet need and align with market realities.	Immediate (1-2 years)	High (PDS lead)
1.5 Create consistent standards for fee waiver eligibility and resources to offset waived fees.	Immediate (1-2 years)	Low (PDS lead)
1.6 Create a process to coordinate public investments, like capital improvements, with affordable housing activities to reduce the overall cost of development.	Immediate (1-2 years)	High
1.8 Encourage more diverse types of housing development through relaxed land use standards, technical assistance, and financial incentives.	Immediate (1-2 years) Short-term (3-4 years)	High (PDS lead)
1.10 Use value capture to generate and reinvest in neighborhoods experiencing increased private investment (with a focus on areas with planned or existing transit).	Short-term (3-4 years)	Medium
1.12 Explore opportunities for increased staff support during the development review process.	Short-term (3-4 years) Medium-term (4-6 years)	High

The AHAS includes estimates on the time and level of effort for each. In the case of several actions, the AHAS anticipates that some actions will be completed in phases, and that full completion of these actions could take up to six years.

#### Missing Middle Housing

The AHAS calls for steps to promote more diverse types of housing development through changes to land use standards, technical assistance and financial incentives. This supports current Housing Element policies which highlight infill approaches as a method to promote housing affordability and choice throughout Tacoma's neighborhoods. This is in line with actions by many cities to consider how to make more space for so-called "Missing Middle" housing types.



"Missing Middle is a range of multi-unit or clustered housing types compatible in scale with single-family homes that help meet the growing demand for walkable urban living." <a href="https://www.missingmiddlehousing.com">www.missingmiddlehousing.com</a>

Creating new housing, particularly at affordable prices, is central to the AHAS recommended actions. Tacoma has a robust growth strategy to accommodate its share of regional growth. Tacoma's official growth targets call for 54,741 new housing units between 2010 and 2040 (see the 2014 Pierce County Buildable Lands Report). The City's growth strategy directs the majority of new housing development to designated Centers, including the Downtown and Tacoma Mall Neighborhood Regional Growth Centers. The City's adopted targets allocate about 80 percent to Centers, and about 20 percent (approximately 9,300 new dwellings), to other (primarily residential) areas.

While there is ample space for high density residential and mixed-use development in Centers, land zoned to accommodate significant growth outside of Centers is limited. The Buildable Lands Report identifies undeveloped, multifamily zoned land adequate for approximately 2,000 new dwellings. This leaves a target of around 7,000 new dwellings in land zoned for single-family development. Single-family land constitutes approximately 75 percent of all land where residential development is allowed. In conclusion, while there is ample single-family development, and capacity for high density development, there is little area zoned to accommodate medium-density housing types such as duplexes, triplexes and small-scale multifamily development. Over the next two to three years the City will be working with Pierce County to update the Buildable Lands analysis.

#### **Housing and Opportunity**

For several years, policy work at the regional scale has sought to recognize and begin to address differences in opportunities based on location. Acknowledging these inequities can improve City actions such as decisions of where to focus housing investments or incentives to address disparities in access to opportunity. The Housing Element currently references Puget Sound Regional Council's Access to Opportunities analysis, reflecting that there are disproportionate opportunities available to residents of different neighborhoods of the City. The City of Tacoma has now developed a more refined analysis that incorporates more Tacoma-specific data to inform policy and programmatic choices through an equity lens. For more information, visit <a href="https://www.cityoftacoma.org/equityindex">www.cityoftacoma.org/equityindex</a>.

OPPORTUNITY is a situation or condition that places individuals in a position to be more likely to succeed and excel. High opportunity indicators include: high-performing schools, availability of sustainable employment and living wage jobs, stable neighborhoods, transportation availability and mobility, and a healthy and safe environment (Kirwan Institute for the Study of Race and Ethnicity).

#### **Policy Summary**

Policies at multiple levels require cities to take actions to address housing needs and challenges as well as to promote infill in walkable, urban neighborhoods.

#### **Washington State Growth Management Act**

GMA Housing Goal: Encourage the availability of affordable housing to all economic segments of the population of this state, promote a variety of residential densities and housing types, and encourage preservation of existing housing stock.

#### **VISION 2040 Multicounty Planning Policies (MPPs)**

VISION 2040 recognizes that to meet the demands of a growing and changing population in the central Puget Sound, the region needs to develop vibrant communities that offer a diverse and well-distributed mix of homes affordable to both owners and renters in every demographic and income group. VISION 2040 encourages housing production that will meet our needs and places a major emphasis providing residences that are safe and healthy, attractive, and close to jobs, shopping, and other amenities. The Multicounty Planning Policies address 1) housing diversity and affordability, 2) jobs-housing balance, and 3) best practices for home construction. These Multicounty Planning Policies place an emphasis on preserving and expanding housing affordability, incorporating quality and environmentally responsible design in homebuilding, and offering healthy and safe home choices for all the region's residents.

#### **Countywide Planning Policies**

The Countywide Planning Policies (CPPs) are goals, objectives, policies, and strategies to guide the production of the County and municipal comprehensive plans. The CPPs provide strong policy support for affordable housing actions, including:

**AH-1.** The County, and each municipality in the County, shall determine the extent of the need for housing for all economic segments of the population, both existing and projected for its jurisdiction over the planning period.

#### One Tacoma Comprehensive Plan – Housing Element:

The Housing Element is the city's policy framework for housing issues. The Housing Element addresses requirements under the Washington State Growth Management Act and the Pierce County Countywide Planning Policies. For example, the City must address housing affordability and access, plan for adequate growth capacity to meet Tacoma's share of regional growth targets, and ensure adequate health and safety in the City's housing supply. The Element also reflects community input on issues related to housing over many years.


The goals and policies in this chapter convey the City's intent to:

- Ensure adequate access to a range of housing types for a sociallyand economically-diverse population.
- Support fair, equitable, healthy, resource efficient and physicallyaccessible housing.
- Concentrate new housing in and around centers and corridors near transit and services to reduce the housing/transportation cost burden.
- Increase the amount of housing that is affordable, especially for lower income families and special needs households. Promote a supply of permanently-affordable housing for Tacoma's most vulnerable residents.
- Expand the number and location of housing opportunities, both market rate and assisted, for families and individuals throughout the city.

The Housing Element provides strong policy support for affordable housing actions, and for housing opportunities and choice throughout the City, such as the following:

- **H-1.3.** Encourage new and innovative housing types that meet the evolving needs of Tacoma households and expand housing choices in all neighborhoods. These housing types include single family dwelling units; multidwelling units; small units; accessory dwelling units; pre-fabricated homes such as manufactured, modular; cohousing and clustered housing.
- **H-1.6** Allow and support a robust and diverse supply of affordable, accessible housing to meet the needs of older adults and people with disabilities, especially in centers and other places which are in close proximity to services and transit.
- **H-1.7** Consider land use incentives (e.g. density or development bonuses, lot size reductions, transfer of development rights, height or bulk bonuses, fee waivers, accelerated permitting, parking requirement reductions, and tax incentives) in appropriate locations to facilitate the development of new housing units.

The Comprehensive Plan incorporates two primary emphases on the intersection of housing and access to opportunity:



- 1. Locate affordable housing in high opportunity areas.
  - **H–3.2.** Locate higher density housing, including units that are affordable and accessible, in and around designated centers to take advantage of the access to transportation, jobs, open spaces, schools, and various services and amenities.
  - **H–3.6.** Locate new affordable housing in areas that are opportunity rich in terms of access to active transportation, jobs, open spaces, high- quality schools, and supportive services and amenities.
- 2. Invest in low opportunity areas.

Housing Policy **H–3.5.** Improve equitable access to active transportation, jobs, open spaces, high-quality schools, and supportive services and amenities in areas with high concentrations of under-served populations and an existing supply of affordable housing.

Public Facilities and Services Policy **PFS—4.9.** Provide equitable levels of service by accounting for existing community conditions, considering how decisions will impact varied geographic, racial and socio-economic groups, and embedding service equity criteria into decision-making processes.

Parks and Recreation Policy **P–1.2.** Prioritize investment in acquisition and development of parks and recreation facilities in areas where need is greatest, including: a. Where availability and access to facilities is lowest; and b. Where the greatest population growth is occurring or forecast, such as the mixed use centers.

Transportation Policy **3.8 Equity in Transportation.** Support the transportation needs of traditionally underserved neighborhoods and vulnerable populations, as listed under Goal 2, through investment in equitable modes of transportation and equal spending throughout the City, in addition to potential catch-up investment for areas in need as necessary.

Economic Development Policy **EC–2.2.** Encourage investment in, and alignment of, public efforts to reduce racial, gender, ethnic and disability-related disparities in income and employment opportunity.

#### **Consistency of the AHAS and the Housing Element**

The Housing Element is a policy framework intended to initiate and inform a range of implementation actions. The Housing Element calls for affordable housing and housing choice throughout the City. However, the Element was last updated in 2015 and since that time affordability has become increasingly challenging. As a result, current Housing Element policies do not reflect the level of urgency demonstrated by the AHAS's up-to-date analysis, and some of its policies reflect a more passive, less action-oriented stance.

In contrast, the AHAS is an action strategy with detail on roles, priorities, timelines and other implementation considerations. The AHAS calls for a range of actions to increase the supply of affordable housing options, especially for households with the lowest incomes. The AHAS recommends actions including creating dedicated sources of funding to preserve and build new housing, enhancing development incentives to create more affordable units in market-rate developments, using city-owned land to provide opportunities for affordable housing development, and changing the City's land use provisions to make it easier to build less costly, small-scale homes, such as accessory dwelling units or duplexes, and providing supports like technical assistance and financial incentives for people who want to create these alternatives. In summary, staff is proposing two actions for Commission consideration:

- 1. Housing Element could be updated based on the AHAS to more fully reflect the heightened urgency of housing challenges, to integrate new policy concepts, to strengthen policy support for actions to refine the City's supply of affordable housing options, and to lend policy support to the AHAS as an implementation document.
- 2. To formally recognize and integrate the AHAS as an implementation strategy of the Comprehensive Plan, lending it a strong policy and legislative backing to move forward into action.

#### **Impacts Assessment**

The policy changes currently proposed will have no direct impacts at this time. Rather, they will lend support to housing actions the City may undertake in the coming years, each of which will need to be analyzed to determine the impacts in terms of organizational resources, potential change at the neighborhood scale, equity and other topics.

#### **Options Analysis**

#### • Staff Recommended Option:

Staff have developed the following preliminary list of recommended changes to the Housing Element:

- o Add a summary discussion of the AHAS
- Update data in the Housing Element with current housing affordability data from the AHAS
- o Add a policy incorporating the AHAS as an implementation strategy
- o Add new, or modify existing, policies to address the following AHAS recommendations:
  - Consider inclusionary zoning housing provisions to target unmet need and align with market realities (AHAS 1.2)
  - Seek methods to reduce cost and time of affordable housing permitting (AHAS 1.5)
  - Coordinate public investments with affordable housing activities to reduce the overall cost of development (AHAS 1.6)
  - Promote infill and new development to provide "Missing Middle" housing (AHAS 1.8)
  - Take steps to preserve existing affordable housing (AHAS 2.2)
  - Expand tenants' protections (AHAS 3.1)
  - Create a range of resources for households experiencing a housing crisis (AHAS 3.2)
  - Earmark a portion of new or expanded sources of local funding to provide support services in new development (AHAS 4.4)
- o Update some policies to reflect a more action-oriented stance
- o Reflect other AHAS issues or actions, as identified by the Planning Commission

#### • Other options for the Commission to consider.

The Planning Commission could provide perspective on the resources, staffing and stakeholder engagement process called for as this multi-year effort moves forward as well as recommend priorities for the implementation of planning related actions.

#### Future Project phases and related policy initiatives.

The planning-related actions will occur in coordination with the ongoing city-wide AHAS implementation process. The City also takes actions intended to indirectly improve access to housing, such as increasing financial security and employment opportunities. The Planning Commission will have a direct role in future implementation and program development for planning actions in the AHAS.

#### **Exhibit and Attachment**

Attachment 1: <u>Issues & Recommendations Summary</u> provides more information. Exhibit A: Housing Element, with proposed changes.

#### Attachment 1



#### <u>Issues & Recommendations: Housing Element Updates</u>

The following updates are proposed to the Comprehensive Plan - Housing Element to reflect Tacoma's Affordable Housing Action Strategy (AHAS). With Planning Commission direction, these modifications and additions would be integrated into the Housing Element for public review.

#### **SUMMARY:**

- 1. Add a policy incorporating the AHAS as an implementation strategy
- 2. Add a summary discussion of the AHAS
- 3. Update data in the Housing Element with current housing affordability data from the AHAS
- 4. Add new, or modify existing, policies to address the following AHAS recommendations:
  - Consider inclusionary zoning housing provisions to target unmet need and align with market realities (AHAS 1.2)
  - Seek methods to reduce cost and time of affordable housing permitting (AHAS 1.5)
  - Coordinate public investments with affordable housing activities to reduce the overall cost of development (AHAS 1.6)
  - o Promote infill and new development to provide "Missing Middle" housing (AHAS 1.8)
  - o Take steps to preserve existing affordable housing (AHAS 2.2)
  - Expand tenants' protections (AHAS 3.1)
  - Create a range of resources for households experiencing a housing crisis (AHAS 3.2)
  - Earmark a portion of new or expanded sources of local funding to provide support services in new development (AHAS 4.4)
  - o Update some policies to reflect a more action-oriented stance
- 5. Replace the Opportunity Maps with updated Opportunity Maps prepared as part of Tacoma's Equity Index efforts.

#### SPECIFIC RECOMMENDATIONS:

#### 1. Add a policy incorporating the AHAS as an implementation strategy

The following policy and text would be added to the Housing Element:

#### AFFORDABLE HOUSING ACTION STRATEGY

**Policy H-6.1** Proactively implement the action strategies of the City's Affordable Housing Action Strategy through a coordinated effort lead by the City of Tacoma in partnership with a broad range of stakeholders.

In 2018 the City of Tacoma developed its *Affordable Housing Action Strategy* as an urgent response to a changing housing market, increasing displacement pressure among residents, and a widespread need for high-quality, affordable housing opportunities for all.



#### 2. Add a summary discussion of the AHAS

The following two background and overview pages from the AHAS would be added to the Housing Element.

What are some proposed solutions to ensure all Tacoma residents have an affordable place to live and that new development benefits everyone?



#### CREATE MORE HOMES FOR MORE PEOPLE.

The City of Tacoma needs to considerably increase its supply of affordable housing options, especially for households with the lowest incomes. Actions that would increase the city's supply of affordable homes include:

- Creating dedicated sources of funding—whether general funds, property tax levy, real-estate transaction fees or other methods—that provide the City's Housing Trust Fund with greater and more reliable resources to preserve and build new housing.
- Enhancing incentives—like increased density, reduced parking requirements, and property tax exemptions—to create more income-restricted units in new market-rate development.
- Using city-owned land to provide new opportunities for affordable rental and homeownership development.
- Changing the City of Tacoma's land-use provisions to make it
  easier to build less costly, small-scale homes, such as accessory
  dwelling units or duplexes, as well as provide other supports
  like technical assistance and financial incentives for people
  who want to create these alternatives.



#### HELP PEOPLE STAY IN THEIR HOMES AND COMMUNITIES.

Many residents in Tacoma already cannot keep up with rising housing costs in the form of higher tax bills or rents. They are often on the verge of making painful decisions about leaving their current home or community and have limited options for assistance. Actions that would help stabilize homeowners and tenants include:

- Ensuring residents have substantial notice for rent increases or lease terminations and establish relocation assistance as part of a comprehensive tenant protections policy.
- Supporting residents or organizations interested in leading or participating in community-based initiatives, including those that protect tenants' rights.
- Exploring creation of a community land trust, leveraging local expertise.
- Creating an additional source of local tax relief to stabilize more homeowners.



#### KEEP HOUSING AFFORDABLE AND IN GOOD REPAIR.

The City of Tacoma needs to take steps to ensure existing affordable housing options remain available to our community. Loss of affordable homes could further burden or displace Tacoma residents. Actions that would preserve and improve the city's existing supply of affordable housing include:

- Making it easier, through a preservation ordinance, for the City of Tacoma or its partners to buy back subsidized properties as their income restrictions expire.
- Exploring creation of a proactive code enforcement program, which would actively inspect properties for health and safety violations.
- Creating a dedicated source of funding to keep rents stable at existing subsidized and unsubsidized housing units and assist residents facing a housing crisis.



#### REDUCE BARRIERS FOR PEOPLE WHO OFTEN ENCOUNTER THEM.

Even when affordable units exist, many residents must overcome significant barriers to access them. Residents mentioned barriers like limited knowledge of housing resources; language barriers; and difficulty qualifying for or securing housing (like meeting security deposit requirements). Actions that make it easier for residents to access housing opportunities, including those in the private housing market, include:

- Streamlining processes for households applying for and using rental assistance.
- Working with landlords to increase participation in rental assistance programs and their willingness to accept "higher-barrier" households.
- Ensuring a portion of new or expanded funding sources can provide services as part of new housing development.





#### **Background**

Many Tacoma residents make difficult financial choices each month—paying higher housing costs (at the expense of other living expenses), living in overcrowded or less than desirable conditions, or dealing with an unexpected housing crisis. Tacoma needs to build and preserve more affordable housing for all its residents and ensure new development benefits everyone.

#### Why does the City of Tacoma need to address housing affordability?

Many residents in the City of Tacoma have significant unmet housing needs. One measure of housing need is "cost-burden"—or when a household pays more than 30% of their gross income on housing, including utilities. If a household pays more than one-half (50%) of their gross income on housing, that household is "severely cost-burdened." Cost-burdened households have less for other essentials, like food, clothing, transportation, and medical care. Currently, more than 18,600 renters and 14,000 owners in the City of Tacoma experience cost-burdens.

Everyone benefits from affordable housing. People with the greatest need for it, though, are often working lower-wage occupations or living on fixed incomes, like seniors and persons living with disabilities.

#### What is the Affordable Housing Action Strategy (AHAS)?

The City is developing more ways to serve more residents with housing needs through its *Affordable Housing Action Strategy* (AHAS). The Community and Economic Development Department is leading the development of the AHAS. The goal of the AHAS is to preserve and increase the number of affordable, available, and accessible housing units throughout the city. The AHAS will explain how the City of Tacoma and its partners will achieve this goal.

#### What does "affordable housing" mean?

Housing is typically considered affordable if total housing costs do not exceed 30% of a household's gross income.

The U.S. Department of Housing and Urban Development (HUD) uses an income benchmark—area median income or AMI—for its federal housing programs. The FY17 regional AMI for a family is \$74,500. Using this regional standard likely undercounts the housing affordable within the City of Tacoma, as well as overestimates what the average household can afford. Despite some limitations, a majority of the City's existing funding is from federal funds, which use HUD-defined AMI to determine eligibility, making it an important measure for the AHAS.

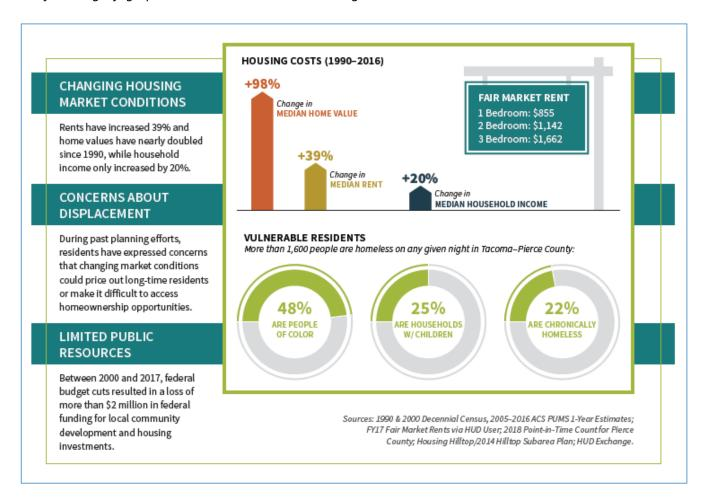
#### Do "affordable housing" and "subsidized housing" mean the same thing?

Affordable housing and subsidized housing are different, even though they are sometimes used interchangeably. Subsidized housing refers to programs that provide direct payments to individual households or development projects. These payments help their overall housing costs. Typically, to live in subsidized housing, you need to be below a certain income level (and sometimes you need to meet other requirements). Public housing, rental assistance like Section 8, and developments that use Low-Income Housing Tax Credits are examples of subsidized housing.



#### 3. Update data in the Housing Element with current housing affordability data from the AHAS

The following infographic would be added to the Housing Element:



#### 4. Add new, or modify existing, policies to address AHAS recommendations.

The following modifications and additions are proposed to the Housing Element:

**Policy H–1.4** Promote Support the maintenance and improvement of the existing housing stock and encourage the adaptation of the existing housing stock to accommodate the changing variety of household types.

**Policy H–1.6** Allow and support a robust and diverse supply of affordable, accessible housing to meet the needs of <u>special populations</u>, to <u>include</u> older adults, <u>and</u> people with disabilities, <u>and permanent</u>, <u>supportive</u> <u>housing for homeless individuals</u>, especially in centers and other places which are in close proximity to services and transit.

**Policy H-1.8**: Create a process to coordinate public investments, such as capital improvements, with affordable housing activities to reduce the overall cost of development.




**Policy H-1.9** Apply infill housing approaches to create additional opportunities for low and mid-range (Missing Middle) housing types.

#### MISSING MIDDLE HOUSING

Tacoma's growth strategy directs dense development Downtown, within designated Centers and along Corridors served by transit. However, to meet Tacoma's housing goals, infill would also need to occur in single-family areas, which constitute about 75 percent of the area where residential development is allowed.

Along with focused high-density growth in Centers, allowing for "missing middle" housing options more broadly could support City goals such as promoting housing choice, helping families stay together and age in place, promoting active, healthy living and social interaction, supporting neighborhood shopping districts, making neighborhoods more inclusive, and reducing urban sprawl.



"Missing middle" housing is a range of multi-unit or clustered housing types compatible in scale with single-family homes (credit to Daniel Parolek of Opticos Design).

**Policy H-2.8** Help people stay in their homes through expanded tenant's protections, providing resources for households experiencing a crisis, increasing community organizing capacity, and other means.

**Policy H–3.7** Provide incentives (e.g. density or development bonuses, lot size reductions, transfer of development rights, height or bulk bonuses, fee waivers, accelerated permitting, parking requirement reductions, and tax incentives) to promote the development of higher density multifamily housing in designated centers and other areas where housing options are needed.

**Policy H–4.8** Prevent homelessness and reduce the time spent being homeless by ensuring that a continuum of safe and affordable housing opportunities and related supportive services are allowed and appropriately accommodated, including but not limited to <a href="transitional-permanent supportive">transitional-permanent supportive</a> housing, emergency shelters, and temporary shelters.



**Policy H–4.12** Encourage Facilitate a variety of ownership opportunities and choices by allowing and supporting the creation of condominiums, cooperatives, mutual housing associations, limited equity cooperatives, community land trusts and sweat equity.

**Policy H–4.13** Pursue a variety of funding sources and mechanismsCreate a local source of revenue and pursue a variety of other funding sources to preserve and develop housing units and various assistance programs for households whose needs are not met by the private market.

**Policy H-4.15** Modify and expand the City's inclusionary housing provisions to target unmet need and align with market conditions.

**Policy H-4.16** Prioritize City actions and investments on serving households with the greatest housing challenges and unmet needs.

GOAL H-5 Encourage Support access to resource efficient and high performance housing that is well integrated with its surroundings, for people of all abilities and income levels.

**Policy H–5.1** Encourage Support development and maintenance of housing, especially multi-dwelling housing, that protects the health and safety of residents and encourages healthy lifestyles and active living.

**Policy H–5.2** Encourage Promote housing that is protected from noise, pests, hazardous environmental conditions and materials.

**Policy H–5.3** Encourage Support housing that provides features supportive of healthy and active living, such as high indoor air quality, useable open areas, recreation areas, community gardens, and crime-preventative design.

**Policy H–5.4** Encourage Promote energy efficiency, green building practices, materials, and design to produce healthy, efficient, durable, and adaptable homes.

**Policy H–5.6** Encourage Promote active transportation in residential areas through the development of pathways, sidewalks, and high-quality onsite amenities such as secure bicycle parking.

**Policy H–5.7** Encourage Require site designs and relationship to adjacent developments that reduces or prevents social isolation, especially for groups that often experience it, including older adults, people with disabilities, communities of color, and immigrant communities.

**Policy H–5.8** Support a strong housing code enforcement program to reduce substandard housing through repair and rehabilitation, such as an active rental inspection program.

**Policy H–5.11** Encourage Promote public acceptance of new housing types in historically lower density areas by ensuring that they are well designed and compatible with the character of the neighborhoods in which they are located through a robust design review process.



#### 5. Replace the Opportunity Maps with updated Opportunity Maps prepared as part of Tacoma's Equity Index efforts.

# City of Tacoma Human Services Strategic Plan Access to Opportunity and Boptiation by Consus Tract Only of Tacoma Human Services Strategic Plan Access to Opportunity and Boptiation by Consus Tract Access to Opportunity and Language Barriers Only of Tacoma Human Services Strategic Plan Access to Opportunity and Language Barriers Only of Tacoma Human Services Strategic Plan Access to Opportunity and Language Barriers Only of Tacoma Human Services Strategic Plan Access to Opportunity and Language Barriers Only of Tacoma Human Services Strategic Plan Access to Opportunity and Language Barriers Only of Tacoma Human Services Strategic Plan Access to Opportunity and Language Barriers Only of Tacoma Human Services Strategic Plan Access to Opportunity and Language Barriers Only of Tacoma Human Services Strategic Plan Access to Opportunity and Language Barriers Only of Tacoma Human Services Strategic Plan Access to Opportunity and Language Barriers Only of Tacoma Human Services Strategic Plan Access to Opportunity and Language Barriers Only of Tacoma Human Services Strategic Plan Access to Opportunity and Language Barriers Only of Tacoma Human Services Strategic Plan Access to Opportunity and Language Barriers Only of Tacoma Human Services Strategic Plan Access to Opportunity and Language Barriers Only of Tacoma Human Services Strategic Plan Access to Opportunity and Language Barriers Only of Tacoma Human Services Strategic Plan Access to Opportunity and Language Barriers Only of Tacoma Human Services Strategic Plan Access to Opportunity and Language Barriers Only of Tacoma Human Services Strategic Plan Access to Opportunity and Language Barriers Only of Tacoma Human Services Strategic Plan Access to Opportunity and Language Barriers Only of Tacoma Human Services Strategic Plan Access to Opportunity and Language Barriers Only of Tacoma Human Services Strategic Plan Access to Opportunity and Language Barriers Only of Tacoma Human Services Strategic Plan Access to Opportunity and Language Barriers Onl

The first "Opportunity Map" shown above illustrates that many living in Tacoma do not have fair access to the critical opportunity structures and social infrastructure to succeed in life. Opportunity maps illustrate whether patterns of segregation by age, class, gender, race, ethnicity, disability, or language correlate with areas of higher or lower opportunity.

For example, the second and third figures above show that a significant portion of the City's non-White residents and those with language barriers live in areas of very low opportunity. The latest data from the U.S. Census Bureau underscores the effects of low opportunity and how non-White residents are disproportionately impacted. The income gap for racial and ethnic minorities continues to widen. Per Capita income of African Americans is 36% lower than that of white residents and Per Capita income of Latinos is 47% lower.

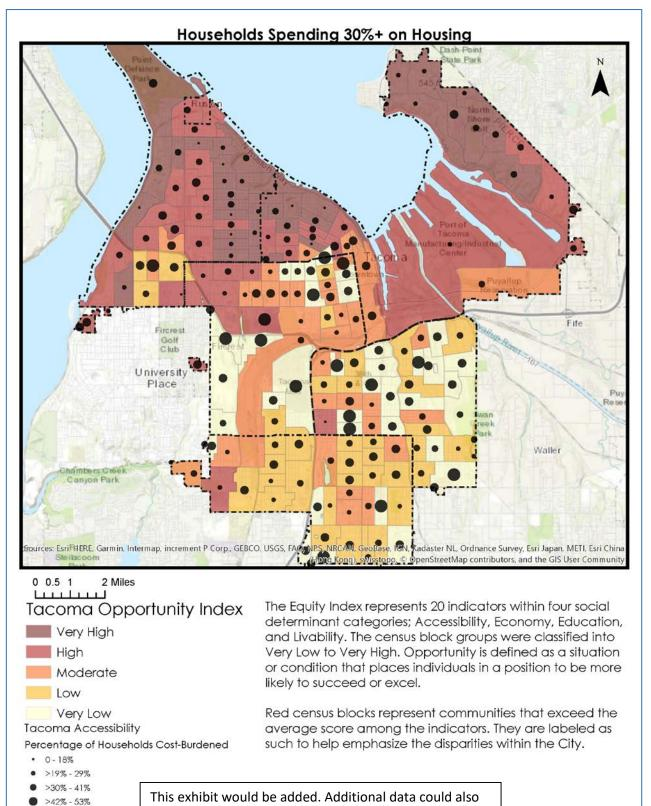
These realities, combined with other trends—the breakdown of traditional systems of family support (parents often working multiple jobs without extended family support for raising children), lack of financial literacy and ability of many to manage their financial lives, inadequate access to transportation, and lack of affordable housing—have marginalized people of color and had similar effects on other community members based on their age, sexual orientation, immigration status or disabilities.

The thumbnails above are provided as full page illustrations at the end of this element in Figure 20, Figure 21 and Figure 22.

Source: 2015–2019 City of Tacoma Draft Human Services Strategic Plan (2014); U.S. Census Bureau, 2008–2012 5-Year American Community Survey

This exhibit would be replaced.





be prepared to illustrate various housing-related issues.

>54% - 70%

February 25, 2019

#### Exhibit A:

Proposed updates to the Housing Element

# HOUSING

**Note**: This exhibit shows all proposed changes to existing Housing Element. New text is <u>underlined</u> and text that has been deleted is shown as <u>strikethrough</u>.

The Staff Report and Issues & Recommendations summary (Attachment 1) summarize and provide background on these proposals.

#### **HOUSING GOALS**

**GOAL H–1** Promote access to high-quality affordable housing that accommodates Tacomans' needs, preferences, and financial capabilities in terms of different types, tenures, density, sizes, costs, and locations.

**GOAL H–2** Ensure equitable access to housing, making a special effort to remove disparities in housing access for people of color, low-income households, diverse household types, older adults, and households that include people with disabilities.

**GOAL H–3** Promote safe, healthy housing that provides convenient access to jobs and to goods and services that meet daily needs. This housing is connected to the rest of the city and region by safe, convenient, affordable multimodal transportation.

**GOAL H–4** Support adequate supply of affordable housing units to meet the needs of residents vulnerable to increasing housing costs.

**GOAL H–5** Encourage access to resource efficient and high performance housing that is well integrated with its surroundings, for people of all abilities and income levels.

## FIVE HOUSING

#### WHAT IS THIS CHAPTER ABOUT?

The goals and policies in this chapter convey the City's intent to:

- Ensure adequate access to a range of housing types for a sociallyand economically-diverse population.
- Support fair, equitable, healthy, resource efficient and physicallyaccessible housing.
- Concentrate new housing in and around centers and corridors near transit and services to reduce the housing/transportation cost burden.
- Increase the amount of housing that is affordable, especially for lower income families and special needs households. Promote a supply of permanently-affordable housing for Tacoma's most vulnerable residents.
- Expand the number and location of housing opportunities, both market rate and assisted, for families and individuals throughout the city.

While a place to live is a basic human need, not all Tacomans have safe and healthy housing. Ensuring a fair and equitable housing market is essential to providing the opportunities and security people need to live healthy and successful lives. Economic, social and physical barriers limit many Tacomans' access to adequate housing. Income, physical disabilities, immigration status, limited English proficiency, and discrimination based on race and sexual orientation can also limit choices.

The purpose of this chapter is to provide policies that will help Tacoma meet its need for quality, affordable homes for a growing and

#### **Book I: Goals + Policies**

- 1 Introduction + Vision
- 2 Urban Form
- 3 Design + Development
- 4 Environment + Watershed Health
- 5 Housing
- 6 Economic Development
- 7 Transportation
- 8 Parks + Recreation
- 9 Public Facilities + Services
- 10 Container Port
- 11 Engagement, Administration + Implementation
- 12 Downtown

#### Book II: Implementation Programs + Strategies

- 1 Shoreline Master Program
- 2 Capital Facilities Program
- 3 Downtown Regional Growth Center Plans
- 4 Historic Preservation Plan

socioeconomically-diverse population, and to help ensure equitable access to housing. The Future Land Use Map allows for a more-than-adequate supply of housing to meet the future needs. The challenge is to provide housing with a diverse range of unit types and prices in locations that help meet the needs of all, including low-income populations, communities of color, and people of all ages and abilities.

#### **GOALS + POLICIES**

#### **DIVERSE + EXPANDING HOUSING SUPPLY**

The City is planning to accommodate up to 59,800 new housing units between 2010 and 2040. This figure includes new units necessary to replace units lost as a result of new development.

Goal 4 of the Washington State Growth Management Act requires that cities promote a variety of residential densities and housing types and to ensure that cities provide sufficient capacity to accommodate 25-year housing growth forecasts. The City of Tacoma is planning for a longer horizon, consistent with Puget Sound Regional Council's VISION 2040, which designated the City of Tacoma as a Metropolitan City with a significant share of regional population and employment growth.

*VISION 2040* allocates 127,000 new residents to Tacoma by 2040. These allocations are significantly higher than current forecasts and represent a shift in current trends.

Current housing trends have favored continued suburban sprawl in unincorporated areas. According to the 2002 *Pierce County Buildable Lands Report*, Pierce County was projected to grow by 259,604 people between 1997 and 2017. Of this projected growth, 55% of the total County growth was designated to occur in cities and 45% in unincorporated areas. To the contrary, 55% of the County's growth since 1997 has occurred in unincorporated Pierce County. Only 7% of the County's growth has occurred in Tacoma.

Tacoma's current housing mix is also predominantly single family—65% of Tacoma's housing units are detached single family structures, representing 88% of Tacoma's residential land. The majority of housing structures are either single family detached or high density multifamily structures. Accommodating planned growth will require predominantly multifamily construction over the next several decades and expanding the range of housing choices will be essential to meeting the evolving demographics of our region.



Townhomes in Norpoint

For a comprehensive look at housing needs and conditions in the City of Tacoma see the 2015-2019 Consolidated Plan, Appendix B. For more *information on affordable* housing needs see also the Affordable Housing Policy Advisory Group "Policy Recommendations to the City Council" dated December 2, 2010 Affordable Housing Action Strategy, completed in 2018.

The policies below set expectations for housing supply and growth. They identify specific types of housing needed to serve a variety of households, including multi-generational, small and large households with children, older adults and households that include people with disabilities who may need independent living services, assisted living and skilled nursing care facilities. The text boxes below and at right provide a description of existing population and household characteristics in Tacoma.

#### **DEMOGRAPHIC TRENDS: AGE CHARACTERISTICS**



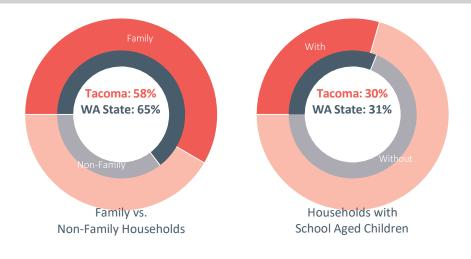
Overall, the City's age profile is similar to the State of Washington, with the majority of residents between the ages of 15 and 64 (69 percent). Seniors age 65 and over make up 12 percent of the population and youth under the age of 15 make up 19 percent of the population. The proportion of male and female populations by age group are relatively similar for those under 65, with a slightly higher percentage of female seniors (7 percent and 5 percent, respectively, of the citywide population). The median age of Tacoma residents is about 35 years.

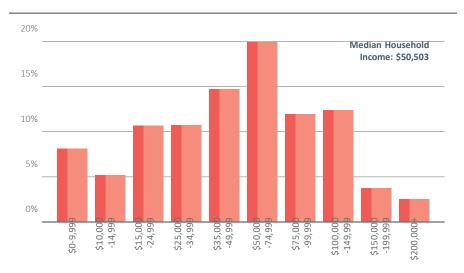
Source: U.S. Census Bureau, 2009–2013 5-Year American Community Survey

#### **DEMOGRAPHIC TRENDS: HOUSEHOLD CHARACTERISTICS**

In 2013, Tacoma had 78,681 occupied households with an average size of 2.47. Family households—those with two or more persons residing together and related by birth, marriage or adoption—comprise 58 percent of households, compared to 65 percent statewide, and nearly one-third of households have school-aged children. Approximately two-thirds are one or two person households.

The median household income for Tacoma residents is \$50,503, almost \$10,000 per year lower than the statewide median income of \$59,478.













Tacoma WA State

Source: U.S. Census Bureau, 2009–2013 5-Year American Community Survey

#### Examples of Different Housing Types



Detached ADU



Craftsman-Style duplex



Small lot homes



Cottage housing

GOAL H-1 Promote access to high-quality affordable housing that accommodates Tacomans' needs, preferences, and financial capabilities in terms of different types, tenures, density, sizes, costs, and locations.

**Policy H–1.1** Maintain sufficient residential development capacity to accommodate Tacoma's housing targets.

**Policy H–1.2** Strive to capture at least 35 percent of Urban Pierce County's residential growth.

**Policy H–1.3** Encourage new and innovative housing types that meet the evolving needs of Tacoma households and expand housing choices in all neighborhoods. These housing types include single family dwelling units; multi-dwelling units; small units; accessory dwelling units; pre-fabricated homes such as manufactured, modular; co-housing and clustered housing.

**Policy H–1.4** Promote Support the maintenance and improvement of the existing housing stock and encourage the adaptation of the existing housing stock to accommodate the changing variety of household types.

**Policy H–1.5** Apply zoning in and around centers that allows for and supports a diversity of housing types.

**Policy H–1.6** Allow and support a robust and diverse supply of affordable, accessible housing to meet the needs of <u>special populations</u>, <u>to include</u> older adults, <u>and</u> people with disabilities, <u>and permanent</u>, <u>supportive housing for homeless individuals</u>, especially in centers and other places which are in close proximity to services and transit.

**Policy H–1.7** Consider land use incentives (e.g. density or development bonuses, lot size reductions, transfer of development rights, height or bulk bonuses, fee waivers, accelerated permitting, parking requirement reductions, and tax incentives) in appropriate locations to facilitate the development of new housing units.

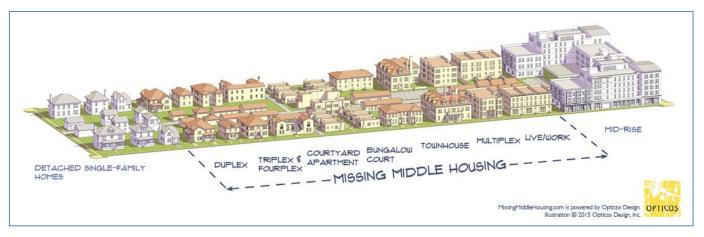
**Policy H-1.8**: Create a process to coordinate public investments, such as capital improvements, with affordable housing activities to reduce the overall cost of development.

**Policy H-1.9** Apply infill housing approaches to create additional housing opportunities for low and mid-range (Missing Middle) housing types.

#### MISSING MIDDLE HOUSING

Tacoma's growth strategy directs dense development Downtown, within designated Centers and along Corridors served by transit. However, to meet Tacoma's housing goals, infill would also need to occur in single-family areas, which constitute about 75 percent of the area where residential development is allowed.

Along with focused high-density growth in Centers, allowing for "missing middle" housing options more broadly could support City goals such as promoting housing choice, helping families stay together and age in place, promoting active, healthy living and social interaction, supporting neighborhood shopping districts, making neighborhoods more inclusive, and reducing urban sprawl.



"Missing middle" housing is a range of multi-unit or clustered housing types compatible in scale with single-family homes (credit to Daniel Parolek of Opticos Design).

#### HOUSING STRUCTURE TYPE + SIZE












**5.1% |** 3–4 units, apartment



**6.2%** | 5–9 units, apartment



**19.7% |** 10+ units, apartment



**0.3%** | mobile home or other type of housing

Source: U.S. Census Bureau, 2009–2013 5-Year American Community Survey

#### **HOUSING ACCESS**

Housing supply and household income are not the only factors determining access to housing. Discrimination in the housing market, gentrification, and the changing nature of households over time also influence access to desired housing. The following policies address discriminatory barriers to fair and equitable access to housing and the impact of gentrification and displacement, particularly for under-served and under-represented populations.

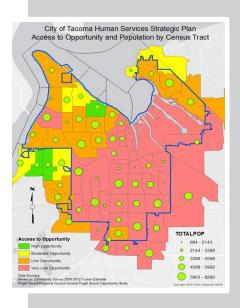
- GOAL H–2 Ensure equitable access to housing, making a special effort to remove disparities in housing access for people of color, low-income households, diverse household types, older adults, and households that include people with disabilities.
- **Policy H–2.1** Foster inclusive communities, overcome disparities in access to community assets, and enhance housing choice for people in protected classes throughout the city by coordinating plans and investments with fair housing policies.
- **Policy H–2.2** Support barrier-free access for all housing consistent with the Americans for Disabilities Act (ADA). Consider additional actions to increase access such as implementation of visitability and universal design features.
- **Policy H–2.3** Coordinate plans and investments with programs that prevent avoidable, involuntary evictions and foreclosures.
- **Policy H–2.4** Evaluate plans and investments and other legislative land use decisions to identify potential disparate impacts on housing choice and access for protected classes.
- **Policy H–2.5** Evaluate plans and investments for the potential to cause displacement in areas with concentrations of communities of color, lowand moderate-income households, and renters.
- **Policy H–2.6** When plans and investments are anticipated to create neighborhood change, pursue corrective actions to address involuntary displacement of under-served and under-represented people. Use public investments, incentives, and programs, and coordinate with nonprofit housing organizations, to mitigate the impacts of market pressures that cause involuntary displacement.
- **Policy H–2.7** Encourage a range of housing options and supportive environments to enable older adults to remain in their communities as their needs change.
- <u>Policy H-2.8</u> Help people stay in their homes through expanded tenant's protections, providing resources for households experiencing a crisis, increasing community organizing capacity, and other means.

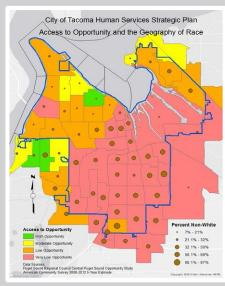
#### HOUSING LOCATION

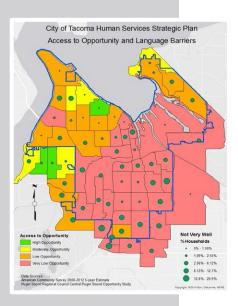
Housing that is located in a walkable neighborhood near active transportation, employment centers, open spaces, high-quality schools, and various services and amenities enhances the general quality of life for its residents. Neighborhoods in Tacoma offer varying levels of opportunity,

Replace these maps, which were created at a regional scale, with City maps based on a more fine-grained review.

#### **PSRC OPPORTUNITY MAPS**







The first "Opportunity Map" shown above illustrates that many living in Tacoma do not have fair access to the critical opportunity structures and social infrastructure to succeed in life. Opportunity maps illustrate whether patterns of segregation by age, class, gender, race, ethnicity, disability, or language correlate with areas of higher or lower opportunity.

For example, the second and third figures above show that a significant portion of the City's non-White residents and those with language barriers live in areas of very low opportunity. The latest data from the U.S. Census Bureau underscores the effects of low opportunity and how non-White residents are disproportionately impacted. The income gap for racial and ethnic minorities continues to widen. Per Capita income of African Americans is 36% lower than that of white residents and Per Capita income of Latinos is 47% lower.

These realities, combined with other trends—the breakdown of traditional systems of family support (parents often working multiple jobs without extended family support for raising children), lack of financial literacy and ability of many to manage their financial lives, inadequate access to transportation, and lack of affordable housing—have marginalized people of color and had similar effects on other community members based on their age, sexual orientation, immigration status or disabilities.

The thumbnails above are provided as full page illustrations at the end of this element in Figure 20, Figure 21 and Figure 22.

Source: 2015–2019 City of Tacoma Draft Human Services Strategic Plan (2014); U.S. Census Bureau, 2008–2012 5-Year American Community Survey

#### One Tacoma Housing

**OPPORTUNITY** is a situation or condition that places individuals in a position to be more likely to succeed and excel. High opportunity indicators include: high-performing schools, availability of *sustainable employment* and living wage jobs, stable neighborhoods, transportation availability and mobility, and a healthy and safe environment.

> Kirwan Institute for the Study of Race and Ethnicity

with housing in moderate and high opportunity neighborhoods tending to be expensive compared to more affordable housing in areas that offer fewer opportunities.

The following policies support efforts to provide equitable access to locational opportunities in Tacoma.

GOAL H-3 Promote safe, healthy housing that provides convenient access to jobs and to goods and services that meet daily needs. This housing is connected to the rest of the city and region by safe, convenient, affordable multimodal transportation.

Policy H-3.1 Meet the housing needs of under-served and underrepresented populations living in high poverty areas by coordinating plans and investments with housing programs.

**Policy H–3.2** Locate higher density housing, including units that are affordable and accessible, in and around designated centers to take advantage of the access to transportation, jobs, open spaces, schools, and various services and amenities.

**Policy H–3.3** Promote transit supportive densities along designated corridors that connect centers, including duplex, triplex, cottage housing, and townhouses.

**Policy H–3.4** Strive to accommodate 80% of the City's housing targets within and around designated centers.

**Policy H–3.5** Improve equitable access to active transportation, jobs, open spaces, high-quality schools, and supportive services and amenities in areas with high concentrations of under-served populations and an existing supply of affordable housing.

**Policy H–3.6** Locate new affordable housing in areas that are opportunity rich in terms of access to active transportation, jobs, open spaces, highquality schools, and supportive services and amenities.

Policy H-3.7 Provide incentives (e.g. density or development bonuses, lot size reductions, transfer of development rights, height or bulk bonuses, fee waivers, accelerated permitting, parking requirement reductions, and

tax incentives) to promote the development of higher density multifamily housing in designated centers <u>and other areas where housing options are needed</u>.

**Policy H–3.8** Discourage the concentration of facilities for "high risk" populations in any one geographic area.

#### HOUSING AFFORDABILITY

This discussion describes current household income levels in Tacoma and the housings costs that are affordable to the different levels, current costs of housing units in the City, populations that are cost burdened, and the City's strategies for meeting current and future needs for affordable housing.

The generally accepted definition of affordability is for a household to pay no more than 30 percent of its annual gross income on housing. Families that pay more than 30 percent of their income for housing are considered cost burdened and may have difficulty affording necessities such as food, clothing, transportation and medical care. Table 4 shows household income levels in Tacoma and the maximum affordable housing costs for different income levels, assuming 30 percent of income is spent on housing.

#### NOTE:

For the purposes of this document, "high risk" populations shall include individuals released and/ or under supervision of adult and juvenile correctional institutions, mental hospitals and drug rehabilitation programs, homeless persons and other special needs persons residing in group homes not subject to application of the federal Fair Housing Act.

**TABLE 4.** Tacoma Household Incomes + Affordable Housing Costs

HOUSEHOLD INCOMES	HOUSEHOLDS	PERCENT OF HOUSEHOLDS	MAXIMUM AFFORDABLE MONTHLY HOUSING COSTS
Less than \$10,000	6,389	8%	\$250
\$10,000 to \$14,999	4,092	5%	\$375
\$15,000 to \$24,999	8,411	11%	\$625
\$25,000 to \$34,999	8,445	11%	\$875
\$35,000 to \$49,999	11,590	15%	\$1,250
\$50,000 to \$74,999	15,667	20%	\$1,875
\$75,000 to \$99,999	9,407	12%	\$2,500
\$100,000 to \$149,999	9,747	12%	\$3,750
\$150,000 to \$199,999	2,935	4%	\$5,000
\$200,000 or more	1,998	3%	Over \$5,000

Sources: 3 Square Blocks, U.S. Census Bureau, 2009–2013 5-Year American Community Survey

Tacoma's current area median income (AMI) is \$50,503 per year, which is slightly lower than Pierce County's AMI of \$59,204. A household earning Tacoma's AMI can afford to spend to no more than \$1,265 per month on housing costs, and a household earning 80 percent AMI can afford to spend no more than \$1,010 per month. Approximately one third of Tacoma's households (27,337 households) earn less than \$35,000 per year and can afford to spend no more than \$875 per month on housing costs without becoming cost burdened. The middle third of households can afford to spend no more than \$1,875 per month. The top third can afford to spend more than this without becoming cost burdened.

Monthly costs for rental housing and owner-occupied homes with mortgages in Tacoma are shown in Table 5 and Table 6, respectively. There are a limited number of rental units (10,781) with monthly costs of less than \$750. The majority of rental units, 55 percent, cost between \$750 and \$1,500 per month. Monthly costs for houses with a mortgage in Tacoma are higher than for rental units; the median cost for a house with a mortgage is \$1,724 compared to the median rent cost of \$925. The majority of houses with a mortgage, 57 percent, have monthly costs of \$1,000 to \$2,000.

**TABLE 5.** Tacoma Rental Housing Inventory + Monthly Costs

MONTHLY COSTS	UNITS	% OF UNITS
Less than \$499	3,477	9%
\$500 to \$749	7,304	20%
\$750 to \$999	10,757	29%
\$1,000 to \$1,499	9,851	26%
\$1,500 or more	5,919	16%

Sources: 3 Square Blocks, U.S. Census Bureau, 2009–2013 5-Year Alperican Community Survey

**TABLE 6.** Tacoma Owner-Occupied Houses with Mortgages, Inventory + Monthly Costs

MONTHLY COSTS	UNITS	% OF UNITS
Less than \$699	844	3%
\$700 to \$999	2,337	8%
\$1,000 to \$1,499	8,043	26%
\$1,500 to \$1,999	9,689	31%
\$2,000 or more	10,379	33%

Sources: 3 Square Blocks, U.S. Census Bureau, 2009–2013 5-Year American Community Survey

Forty three percent of all Tacoma households are considered costburdened, which represents a significant portion of the City's population. A disproportionate share of Black/African American households experience a severe cost burden. Additionally, renters are more likely to be costburdened than homeowners. These facts point to a need for greater access to affordable housing, including rental units.

The Pierce County Countywide Planning Policies (CPP) provide guidance about the amount of affordable housing that Tacoma and other cities in Pierce County should strive to achieve over the coming years. CPP AH-3.3 states, "it shall be the goal of each jurisdiction in Pierce County that a minimum of 25 percent of the growth population allocation is satisfied through affordable housing." The CPPs define affordable housing as housing that is affordable to households earning up to 80 percent of the countywide median income. Tacoma's Comprehensive Plan Policy H–4.2 is consistent with the CPPs.

Tacoma's housing growth target for 2040 is 59,800 housing units. Based on the CPPs, at least 14,950 of these units should be affordable to households earning up to 80 percent of the countywide median income. Given Pierce County's current median income of \$59,204, monthly housing costs of \$1,480 or less would be affordable to these households.

The City recognizes that it is important to plan for very low income households as well as low income households as well as for homeless individuals.

Through its policies and programs, the City is supportive of increasing the supply of housing that is affordable to all its citizens. While the City recognizes the ongoing need by government and nonprofit corporations to provide housing and community support services, especially for households who pay more than 30% of their income for housing, it also recognizes the need to enlist the engine of private market rate developments to include a measure of affordable units. Reducing household cost-burdens requires a multi-pronged strategy: 1) expanding and diversifying the housing supply, 2) expanding household prosperity through the location of new housing units in opportunity rich areas and promoting resource efficient housing, 3) direct investments in subsidized and permanently affordable housing, and 4) economic development strategies improving employability, job growth and connecting people to living wage jobs in close proximity to their residence.

The following policies support the City's goal to provide an adequate supply and diversity of affordable housing choices.

#### **HOUSING PRINCIPLES + ACKNOWLEDGMENTS**

#### 1. Affordable Housing is Vital to Important Civic Interests

The City's welfare requires an adequate supply of well built and well managed affordable housing serving the full range of incomes appearing among its residents. An adequate supply of this housing is vital to the following important civic needs or values:

- The City's prosperity, economic development and growth of employment opportunities;
- The appropriate management of the City's projected population growth and transportation needs;
- The City's fulfillment of its legal obligations under the Growth Management Act to make "adequate provisions for existing and projected [housing] needs of all economic segments of the community" and to comply with the related directives of the Pierce County Countywide Planning Policies;
- The survival of green spaces throughout the City and Pierce County;
- The success of the City's schools;
- The effectiveness of the City's emergency services;
- The City's ability to conti its accommodati
   of a populati that is increasingly diverse by
   income, race, ethnicity, ability, disability, and age;
- The City's ability to accommodate a population that, in the aggregate, is getting older; and
- > The City's values of social justice.

#### 2. Affordable Housing is Attractive, Innovative + Well Managed

Affordable housing developments by nonprofit developers, public and private, in the City, region and nation have been among the most attractively designed, most environmentally innovative and best managed in the market place.

#### 3. The City Needs to Enlist the Engine of Private Development

Nonprofit developments of affordable housing will never likely be adequate to meet the City's need.

The City also needs a companion strategy to enlist the engine of private market rate developments to include a measure of affordable units. These strategies also provide the added benefit of economic and demographic integration.

#### 4. Affordable Housing Developments Spur Other Investments

Affordable housing developments have spurred the revitalization of neighborhoods, encouraging both public and private investment, helping the City attain its desired density, and furthering a neighborhood's economic development.

#### 5. The City Should Welcome Affordable Housing Developments

Affordable housing is an asset to be encouraged and not a detriment to be tolerated and controlled.

#### 6. Every City Neighborhood Needs Affordable Housing Developments

The City should promote the development of affordable housing in every City neighborhood.

#### 7. Affordable Housing as Innovative Design

In seeking the appropriate balance, the City should not have to compromise important neighborhood design standards in order to promote affordable housing. Instead proper design should allow affordable housing to show the way for all developments serving all incomes toward a greener, more sustainable urban future.

#### 8. Affordable Housing as a High City Priority amid Competing Interests

In a complex community like Tacoma, interests and policies often clash. Good governance is the effort to balance them appropriately. In doing so, the City should give a very high priority to the promotion of affordable housing development.

GOALH-4 Support adequate supply of affordable housing units to meet the needs of residents vulnerable to increasing housing costs.

**Policy H–4.1** Preserve and produce affordable housing to meet the needs that are not met by the private market by coordinating plans and investments with housing providers and organizations.

**Policy H–4.2** Ensure that at least 25% of the 2040 housing targets are affordable to households at or below 80% of Pierce County AMI.

**Policy H–4.3** Evaluate plans and investments for their impact on household cost; and consider ways to reduce the combined cost of housing, utilities, and/or transportation.

**Policy H–4.4** Facilitate the expansion of a variety of types and sizes of affordable housing units, and do so in locations that provide low-income households with greater access to convenient transit and transportation, education and training opportunities, Downtown Tacoma, manufacturing/industrial centers, and other employment areas.

**Policy H–4.5** Encourage income diversity in and around centers and corridors by allowing a mix of housing types and tenures.

**Policy H–4.6** Facilitate and support regional cooperation in addressing housing needs in the Tacoma metropolitan area and greater Puget Sound, especially for the homeless, low- and moderate-income households, and historically under-served and under-represented communities.


**Policy H–4.7** Promote a range of affordable housing strategies that extend from basic emergency shelter for the homeless to temporary transitional housing to permanent rental housing and to home ownership.

**Policy H–4.8** Prevent homelessness and reduce the time spent being homeless by ensuring that a continuum of safe and affordable housing opportunities and related supportive services are allowed and appropriately accommodated, including but not limited to transitional permanent supportive housing, emergency shelters, and temporary shelters.

**Policy H–4.9** Increase the supply of permanently affordable housing where practicable.



Affordable multi-family, single family, rental and ownership housing operated by the Tacoma Housing Authority



**Policy H–4.10** Encourage development and preservation of small resourceefficient and affordable single family homes throughout the City.

**Policy H–4.11** Align plans and investments to support homeownership rates and locational choice for people of color and other groups who have been historically under-served and under-represented.

**Policy H–4.12** Encourage Facilitate a variety of ownership opportunities and choices by allowing and supporting the creation of condominiums, cooperatives, mutual housing associations, limited equity cooperatives, community land trusts and sweat equity.

Policy H-4.13 Pursue a variety of funding sources and mechanismsCreate a local source of revenue and pursue a variety of other funding sources to preserve and develop housing units and various assistance programs for households whose needs are not met by the private market.

**Policy H–4.14** Pursue incentives and mechanisms to enlist the private market as a partner in the provision of affordable housing units.

**Policy H-4.15** Modify and expand the City's inclusionary housing provisions to target unmet need and align with market conditions.

**Policy H-4.16** Prioritize City actions and investments on serving households with the greatest housing challenges and unmet needs.

#### **HEALTH, SAFETY + EFFICIENCY**

Having a place to live does not guarantee health and safety. A critical connection exists between the quality of the housing unit and the health of its occupants. A safe housing unit is largely free of hazardous materials, such as lead and radon. It is also free of mold, is not in a state of disrepair, and offers emergency safety features, such as carbon monoxide monitors, smoke alarms, and emergency exits. Access to open spaces, opportunities for social interactions, green features, and adaptability also influence the health of a community. The following policies focus on building and maintaining Tacoma's housing stock in ways that foster community health.

GOAL H-5 Encourage-Support access to resource efficient and high performance housing that is well integrated with its surroundings, for people of all abilities and income levels.

**Policy H–5.1** Encourage Support development and maintenance of housing, especially multi-dwelling housing, that protects the health and safety of residents and encourages healthy lifestyles and active living.

**Policy H–5.2** Encourage Promote housing that is protected from noise, pests, hazardous environmental conditions and materials.

**Policy H–5.3** Encourage Support housing that provides features supportive of healthy and active living, such as high indoor air quality, useable open areas, recreation areas, community gardens, and crime-preventative design.

**Policy H–5.4** Encourage Promote energy efficiency, green building practices, materials, and design to produce healthy, efficient, durable, and adaptable homes.

**Policy H–5.5** Encourage the reuse of resource rich existing older commercial buildings in or near designated centers into mixed-use housing with retail and/or commercial uses at street-level and housing above.

**Policy H–5.6** Encourage Promote active transportation in residential areas through the development of pathways, sidewalks, and high-quality onsite amenities such as secure bicycle parking.

**Policy H–5.7** Encourage Require site designs and relationship to adjacent developments that reduces or prevents social isolation, especially for groups that often experience it, including older adults, people with disabilities, communities of color, and immigrant communities.

**Policy H–5.8** Support a strong housing code enforcement program to reduce substandard housing through repair and rehabilitation, such as an active rental inspection program.


**Policy H–5.9** Promote the maintenance, repair, and rehabilitation of the City's existing housing stock. Pursue financial incentives and funding for housing improvement programs, especially for low-income households.

**Policy H–5.10** Promote innovative development techniques to better utilize land, promote design flexibility, preserve open space and natural features and conserve energy resources.

**Policy H–5.11** Encourage Promote public acceptance of new housing types in historically lower density areas by ensuring that they are well designed and compatible with the character of the neighborhoods in which they are located through a robust design review process.



Puyallup Tribal multifamily housing



The Foss Esplanade outside Thea's Landing

The following three maps will be replaced, which were created at a regional scale, with a City map based on a more fine-grained review.

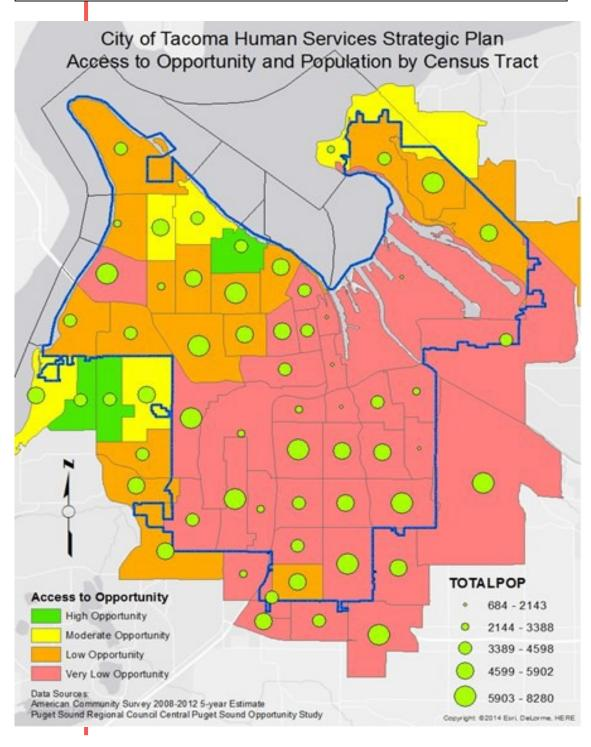
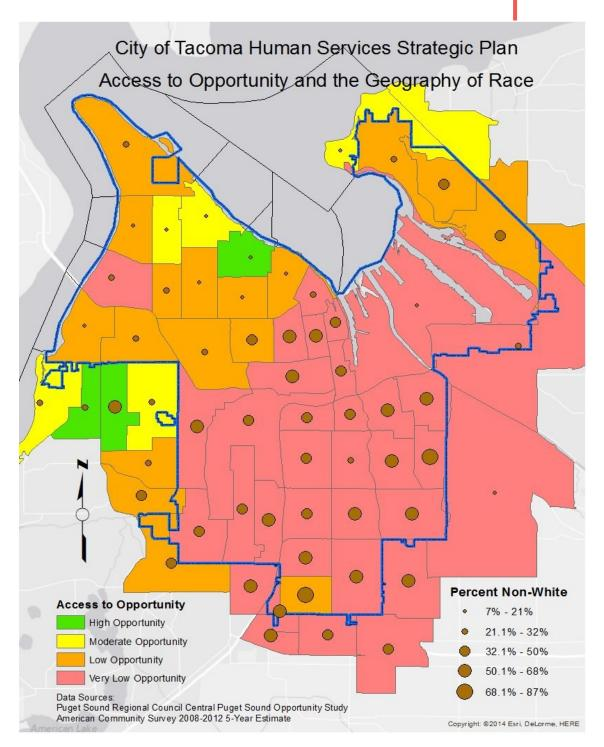


FIGURE 20. Access to opportunity and population by census tract.

Source: 2015–2019 City of Tacoma Draft Human Services Strategic Plan (2014)



**FIGURE 21.** Access to opportunity and the geography of race.

Source: 2015–2019 City of Tacoma Draft Human Services Strategic Plan (2014)

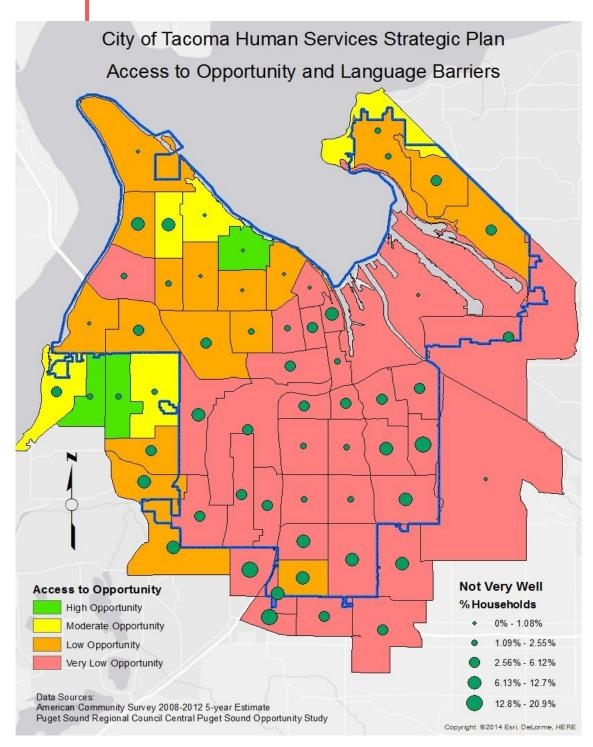
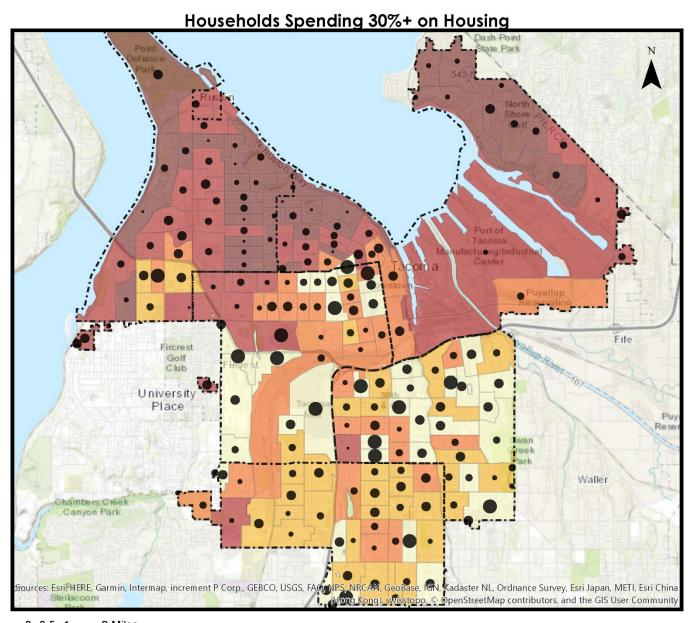


FIGURE 22. Access to opportunity and language barriers.

Source: 2015–2019 City of Tacoma Draft Human Services Strategic Plan (2014)

#### This map will be inserted to replace the previous three maps.



0 0.5 1 2 Miles
LIIIIII
Tacoma Opportunity Index

Very High

High

Moderate

Low

Very Low
Tacoma Accessibility

Percentage of Households Cost-Burdened

- 0 18%
- >19% 29%
- >30% 41%
- >42% 53%
- >54% 70%

The Equity Index represents 20 indicators within four social determinant categories; Accessibility, Economy, Education, and Livability. The census block groups were classified into Very Low to Very High. Opportunity is defined as a situation or condition that places individuals in a position to be more likely to succeed or excel.

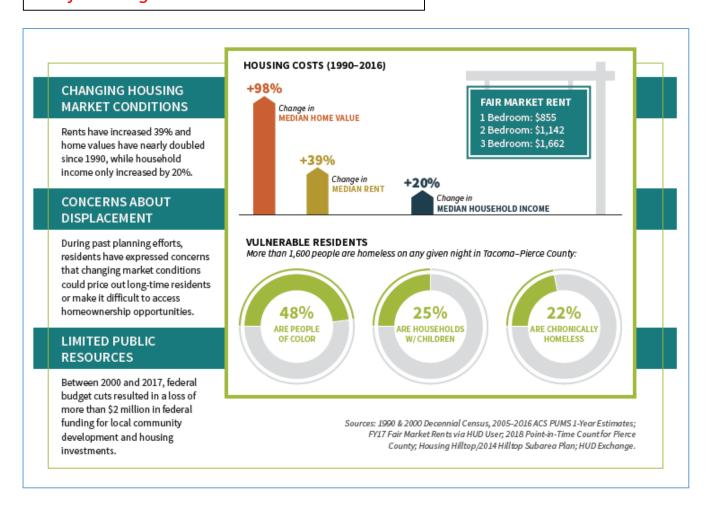
Red census blocks represent communities that exceed the average score among the indicators. They are labeled as such to help emphasize the disparities within the City.

#### AFFORDABLE HOUSING ACTION STRATEGY

**Policy H-6.1** Proactively implement the action strategies of the City's Affordable Housing Action Strategy through a coordinated effort lead by the City of Tacoma in partnership with a broad range of stakeholders.

In 2018 the City of Tacoma developed its *Affordable Housing Action Strategy* as an urgent response to a changing housing market, increasing displacement pressure among residents, and a widespread need for high-quality, affordable housing opportunities for all.

#### The following three exhibits will be added.



### What are some proposed solutions to ensure all Tacoma residents have an affordable place to live and that new development benefits everyone?



#### CREATE MORE HOMES FOR MORE PEOPLE.

The City of Tacoma needs to considerably increase its supply of affordable housing options, especially for households with the lowest incomes. Actions that would increase the city's supply of affordable homes include:

- Creating dedicated sources of funding—whether general funds, property tax levy, real-estate transaction fees or other methods—that provide the City's Housing Trust Fund with greater and more reliable resources to preserve and build new housing.
- Enhancing incentives—like increased density, reduced parking requirements, and property tax exemptions—to create more income-restricted units in new market-rate development.
- Using city-owned land to provide new opportunities for affordable rental and homeownership development.
- Changing the City of Tacoma's land-use provisions to make it
  easier to build less costly, small-scale homes, such as accessory
  dwelling units or duplexes, as well as provide other supports
  like technical assistance and financial incentives for people
  who want to create these alternatives.



#### HELP PEOPLE STAY IN THEIR HOMES AND COMMUNITIES.

Many residents in Tacoma already cannot keep up with rising housing costs in the form of higher tax bills or rents. They are often on the verge of making painful decisions about leaving their current home or community and have limited options for assistance. Actions that would help stabilize homeowners and tenants include:

- Ensuring residents have substantial notice for rent increases or lease terminations and establish relocation assistance as part of a comprehensive tenant protections policy.
- Supporting residents or organizations interested in leading or participating in community-based initiatives, including those that protect tenants' rights.
- Exploring creation of a community land trust, leveraging local expertise.
- Creating an additional source of local tax relief to stabilize more homeowners.



#### KEEP HOUSING AFFORDABLE AND IN GOOD REPAIR.

The City of Tacoma needs to take steps to ensure existing affordable housing options remain available to our community. Loss of affordable homes could further burden or displace Tacoma residents. Actions that would preserve and improve the city's existing supply of affordable housing include:

- Making it easier, through a preservation ordinance, for the City of Tacoma or its partners to buy back subsidized properties as their income restrictions expire.
- Exploring creation of a proactive code enforcement program, which would actively inspect properties for health and safety violations.
- Creating a dedicated source of funding to keep rents stable at existing subsidized and unsubsidized housing units and assist residents facing a housing crisis.



#### REDUCE BARRIERS FOR PEOPLE WHO OFTEN ENCOUNTER THEM.

Even when affordable units exist, many residents must overcome significant barriers to access them. Residents mentioned barriers like limited knowledge of housing resources; language barriers; and difficulty qualifying for or securing housing (like meeting security deposit requirements). Actions that make it easier for residents to access housing opportunities, including those in the private housing market, include:

- Streamlining processes for households applying for and using rental assistance.
- Working with landlords to increase participation in rental assistance programs and their willingness to accept "higher-barrier" households.
- Ensuring a portion of new or expanded funding sources can provide services as part of new housing development.



#### **Background**

Many Tacoma residents make difficult financial choices each month—paying higher housing costs (at the expense of other living expenses), living in overcrowded or less than desirable conditions, or dealing with an unexpected housing crisis. Tacoma needs to build and preserve more affordable housing for all its residents and ensure new development benefits everyone.

#### Why does the City of Tacoma need to address housing affordability?

Many residents in the City of Tacoma have significant unmet housing needs. One measure of housing need is "cost-burden"—or when a household pays more than 30% of their gross income on housing, including utilities. If a household pays more than one-half (50%) of their gross income on housing, that household is "severely cost-burdened." Cost-burdened households have less for other essentials, like food, clothing, transportation, and medical care. Currently, more than 18,600 renters and 14,000 owners in the City of Tacoma experience cost-burdens.

Everyone benefits from affordable housing. People with the greatest need for it, though, are often working lower-wage occupations or living on fixed incomes, like seniors and persons living with disabilities.

#### What is the Affordable Housing Action Strategy (AHAS)?

The City is developing more ways to serve more residents with housing needs through its *Affordable Housing Action Strategy* (AHAS). The Community and Economic Development Department is leading the development of the AHAS. The goal of the AHAS is to preserve and increase the number of affordable, available, and accessible housing units throughout the city. The AHAS will explain how the City of Tacoma and its partners will achieve this goal.

#### What does "affordable housing" mean?

Housing is typically considered affordable if total housing costs do not exceed 30% of a household's gross income.

The U.S. Department of Housing and Urban Development (HUD) uses an income benchmark—area median income or AMI—for its federal housing programs. The FY17 regional AMI for a family is \$74,500. Using this regional standard likely undercounts the housing affordable within the City of Tacoma, as well as overestimates what the average household can afford. Despite some limitations, a majority of the City's existing funding is from federal funds, which use HUD-defined AMI to determine eligibility, making it an important measure for the AHAS.

#### Do "affordable housing" and "subsidized housing" mean the same thing?

Affordable housing and subsidized housing are different, even though they are sometimes used interchangeably. Subsidized housing refers to programs that provide direct payments to individual households or development projects. These payments help their overall housing costs. Typically, to live in subsidized housing, you need to be below a certain income level (and sometimes you need to meet other requirements). Public housing, rental assistance like Section 8, and developments that use Low-Income Housing Tax Credits are examples of subsidized housing.